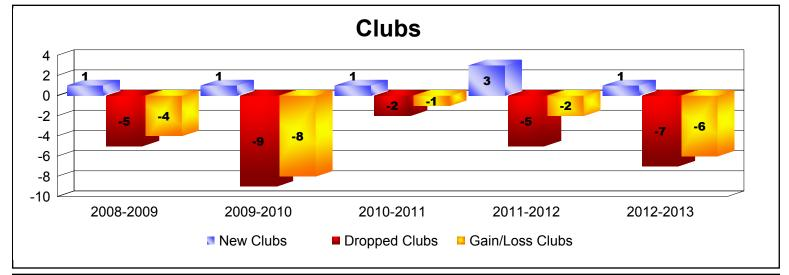
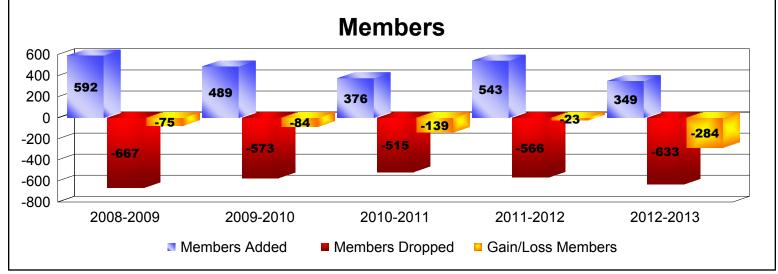
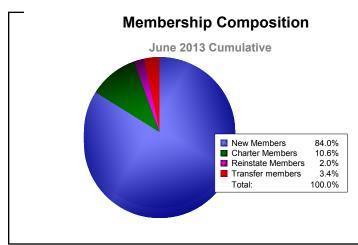
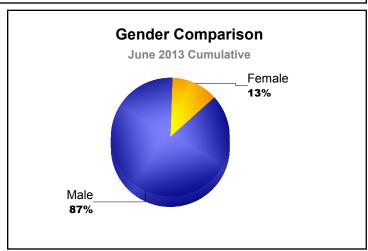
District 330 B As of June 2013 Cumulative

Year	New Clubs	Dropped Clubs	Gain/ Loss Clubs	New Members	Charter Members	Reinstate Members	Transfer Members	Total Member Added	Total Members Dropped	Gain/ Loss Members
2008-2009	1	-5	-4	494	27	36	35	592	-667	-75
2009-2010	1	-9	-8	423	34	13	19	489	-573	-84
2010-2011	1	-2	-1	329	28	6	13	376	-515	-139
2011-2012	3	-5	-2	426	84	20	13	543	-566	-23
2012-2013	1	-7	-6	293	37	7	12	349	-633	-284
Average	1	-6	-4	393	42	16	18	470	-591	-121









MBR0065 Page 1 of 1 9/12/2013 11:20:00AM